

DATA SHEET

GFH59AF

Recombinant Human CNTF (Animal-Free)

Description

Ciliary Neurotrophic Factor (CNTF) is a neurotrophic factor that promotes the survival of neuronal cell populations, neurite outgrowth, and neurotransmitter synthesis. CNTF also plays an important protective role during nervous system injury.

This product is produced with no animal derived raw products. All processing and handling employs animal free equipment and animal free protocols.

 Length
 200 aa

 Molecular Weight
 22.9 kDa

 Source
 E. coli

 Accession Number
 P26441

Purity ≥95% determined by reducing and non-reducing SDS-PAGE

Specifications

Alternative Names Ciliary Neurotrophic Factor

Biological Activity Human CNTF (Animal-Free) is fully biologically active when compared to standard. The activity is determined

by the induced proliferation of TF-1 cells and it is typically less than 325 ng/ml. This corresponds to an expected

specific activity of 3.1 x 10³ units/mg.

Endotoxin Level ≤1.00 EU/µg as measured by kinetic LAL

Formulation Lyophilized from a sterile (0.2 micron) filtered aqueous solution containing 10 mM sodium phosphate, pH 7.5

AA Sequence MAFTEHSPLT PHRRDLCSRS IWLARKIRSD LTALTESYVK HQGLNKNINL DSADGMPVAS TDQWSELTEA ERLQENLQAY RTFHVLLARL LEDQQVHFTP TEGDFHQAIH TLLLQVAAFA

TDQWSELTEA ERLQENLQAY RTFHVLLARL LEDQQVHFTP TEGDFHQAIH TLLLQVAAFA YQIEELMILL EYKIPRNEAD GMPINVGDGG LFEKKLWGLK VLQELSQWTV RSIHDLRFIS

SHQTGIPARG SHYIANNKKM

Preparation and Storage

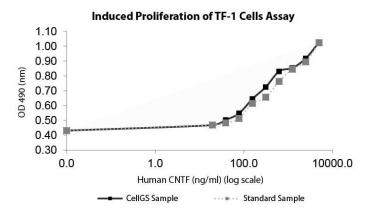
Reconstitution

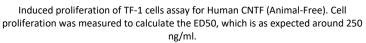
Centrifuge vial before opening. When reconstituting the product, gently pipet and wash down the sides of the vial to ensure full recovery of the protein into solution. It is recommended to reconstitute the lyophilized product with sterile water at 0.1 mg/ml, which can be further diluted into other aqueous solutions. If a precipitate is observed, centrifuge the solution thoroughly and use only the soluble fraction (removing it from the precipitate). A 10% overfill has been added to compensate for any loss of protein in the precipitate.

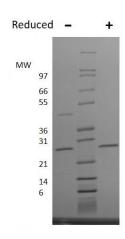
Stability and Storage

- 12 months from date of receipt when stored at -20°C to -80°C as supplied.
- 1 month when stored at 4°C after reconstituting as directed.
- 3 months when stored at -20°C to -80°C after reconstituting as directed.

Data







Non-reducing (-) and reducing (+) conditions in a 4 - 20% Tris-Glycine gel stained with Coomassie Blue. 1 µg of protein was loaded in each lane. Human CNTF has a predicted Mw of 22.9 kDa.